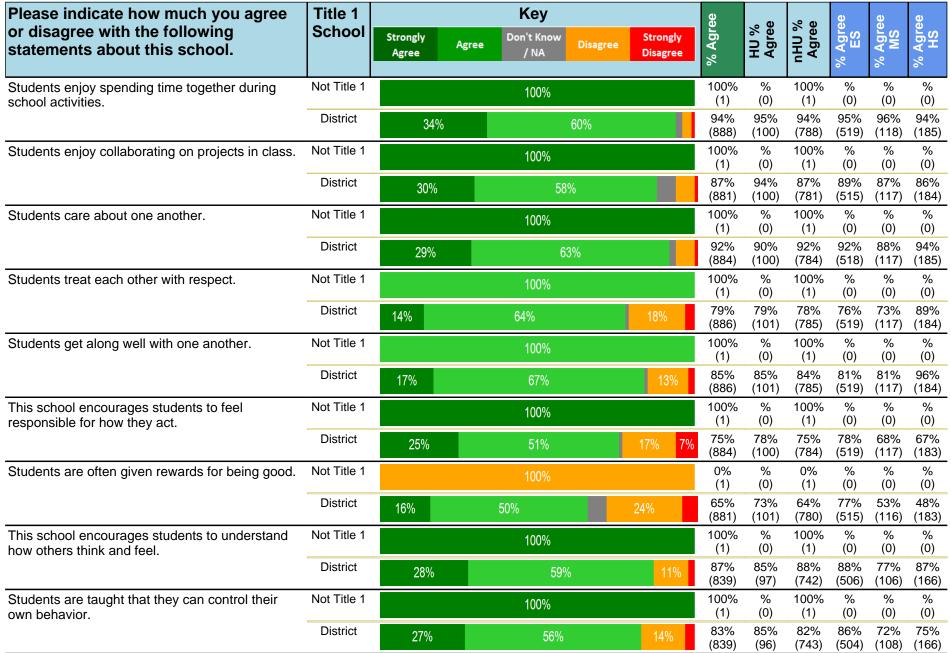
Please indicate how much you agree or disagree with the following statements about this school.	Title 1 School	Strongly Agree Agree	Mey  Don't Know / NA	Strongly Disagree	% Agree	HU % Agree	nHU % Agree	% Agree ES	% Agree MS	% Agree HS
This school is a supportive and inviting place for students to learn.	Not Title 1		100%		100% (1)	% (0)	100% (1)	% (0)	% (0)	% (0)
	District	46%	44	% 8%	90% (969)	91% (101)	90% (868)	89% (575)	85% (125)	95% (200)
This school sets high standards for academic performance for all students.	Not Title 1		100%		100%	% (0)	100%	% (0)	% (0)	% (0)
	District	37%	44%	15%	81% (959)	88% (100)	80% (859)	84% (570)	74% (125)	78% (198)
This school promotes academic success for all students.	Not Title 1		100%		100% (1)	% (0)	100% (1)	% (0)	% (0)	% (0)
	District	36%	47%	14%	83% (960)	84% (100)	83% (860)	83% (572)	75% (123)	89% (198)
This school emphasizes helping students academically when they need it.	Not Title 1		100%		100% (1)	% (0)	100% (1)	% (0)	% (0)	% (0)
,	District	41%	45%	11%	86% (959)	90% (99)	86% (860)	85% (568)	81% (124)	93% (198)
This school provides adequate counseling and support services for students.	Not Title 1		100%		100% (1)	% (0)	100% (1)	% (0)	% (0)	% (0)
	District	30%	39%	21% 10%	69% (952)	70% (99)	69% (853)	64% (570)	62% (122)	85% (196)
This school emphasizes teaching lessons in ways relevant to students.	Not Title 1		100%		100% (1)	% (0)	100% (1)	% (0)	% (0)	% (0)
	District	39%	51%	7%	90% (937)	91% (97)	90% (840)	91% (558)	83% (120)	91% (192)
This school is a supportive and inviting place for staff to work.	Not Title 1		100%		100% (1)	% (0)	100% (1)	% (0)	% (0)	% (0)
	District	34%	42%	16% 8%	76% (969)	76% (101)	75% (868)	76% (574)	70% (124)	75% (200)
This school has an atmosphere of trust and mutual respect.	Not Title 1		100%		100%	% (0)	100%	% (0)	% (0)	% (0)
	District	29%	41%	20% 10%	70% (964)	72% (100)	70% (864)	70% (572)	68% (124)	67% (200)
This school provides the materials, resources, and training (professional development) needed	Not Title 1		100%		100%	% (0)	100% (1)	% (0)	% (0)	% (0)
to do your job effectively.	District	21%	45%	24% 9%	67% (957)	67% (98)	67% (859)	67% (568)	64% (121)	63% (197)

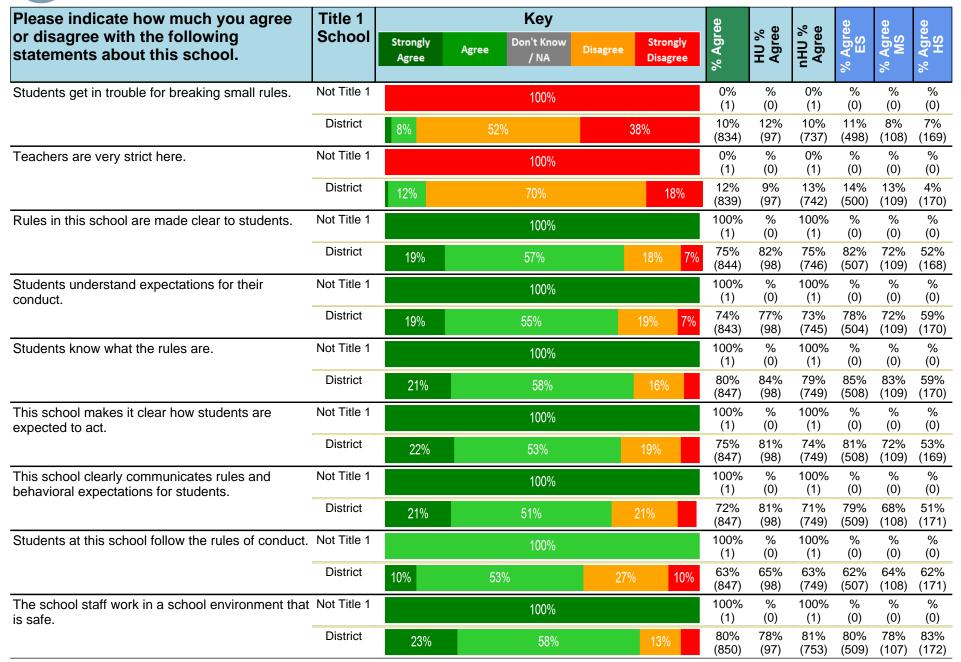


Please indicate how much you agree	Title 1		Key			98	- 0	<b>∞</b> 0	e e	e	မ
or disagree with the following statements about this school.	School	Strongly Agree Agree	Don't Know / NA	Disagree	Strongly Disagree	% Agree	HU % Agree	nHU % Agree	% Agree ES	% Agree MS	% Agree HS
Teachers here make it clear to students that bullying is not tolerated.	Not Title 1		100%			100% (1)	% (0)	100% (1)	% (0)	% (0)	% (0)
	District	38%		51%	8%	89% (891)	88% (100)	89% (791)	89% (522)	86% (118)	89% (184)
If a student was bullied, he or she would tell one of the teachers or staff at school.	Not Title 1		100%			100% (1)	% (0)	100% (1)	% (0)	% (0)	% (0)
	District	18%	62%		17%	79% (888)	80% (99)	79% (789)	84% (520)	70% (118)	70% (184)
Students tell teachers when other students are being bullied.	Not Title 1		100%			100% (1)	% (0)	100% (1)	% (0)	% (0)	% (0)
5	District	17%	61%		18%	77% (883)	75% (100)	78% (783)	82% (520)	71% (117)	67% (180)
If a student tells a teacher that someone is bullying her or him, the teacher will do something	Not Title 1		100%			100% (1)	% (0)	100% (1)	% (0)	% (0)	% (0)
to help.	District	36%		56%		92% (885)	91% (100)	92% (785)	92% (519)	91% (117)	95% (183)
Students here try to stop bullying when they see it happening.	Not Title 1		100%			100% (1)	% (0)	100% (1)	% (0)	% (0)	% (0)
	District	13%	52%		29%	65% (883)	57% (100)	66% (783)	64% (517)	60% (118)	70% (182)
There is a lot of tension in this school between people of different cultures, races, or ethnicities.	Not Title 1		100%			100% (1)	% (0)	100% (1)	% (0)	% (0)	% (0)
,	District	16%	55%		21%	21% (882)	23% (100)	21% (782)	21% (515)	29% (117)	20% (184)
Students in this school respect each other's differences (e.g., gender, race, culture, sexual	Not Title 1		100%			100% (1)	% (0)	100% (1)	% (0)	% (0)	% (0)
orientation).	District	21%	62%		14%	83% (885)	83% (99)	83% (786)	81% (518)	79% (116)	91% (184)
Adults in this school respect differences in students (e.g., gender, race, culture, sexual	Not Title 1		100%			100%	% (0)	100%	% (0)	% (0)	% (0)
orientation).	District	44%		51%		95% (887)	93% (100)	95% (787)	94% (519)	95% (118)	95% (184)
Teachers show that they think it is important for students of different races and cultures at this	Not Title 1		100%			100%	% (0)	100%	% (0)	% (0)	% (0)
school to get along with each other.	District	44%		50%		94% (886)	93% (100)	95% (786)	94% (518)	97% (117)	94% (185)







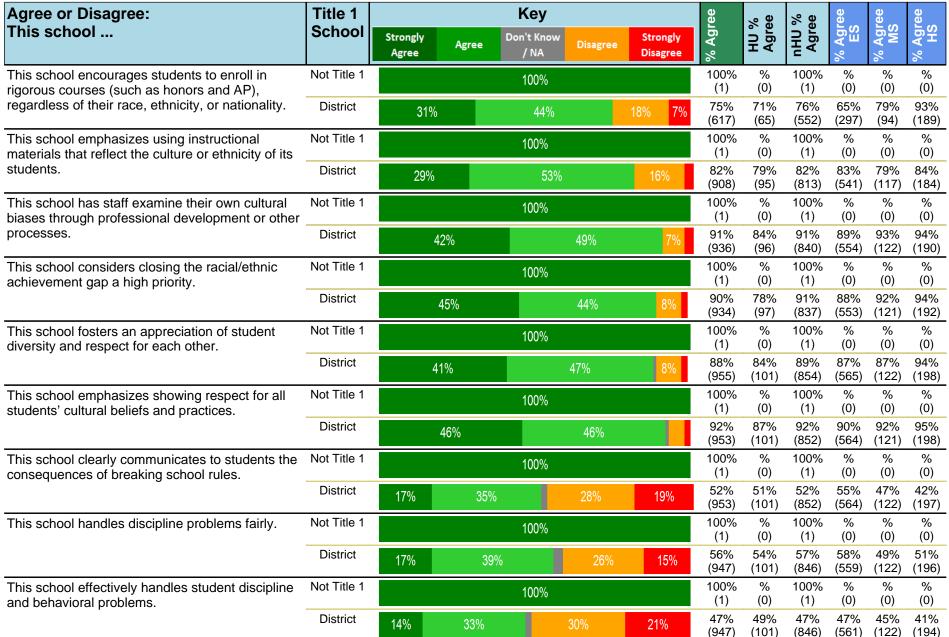




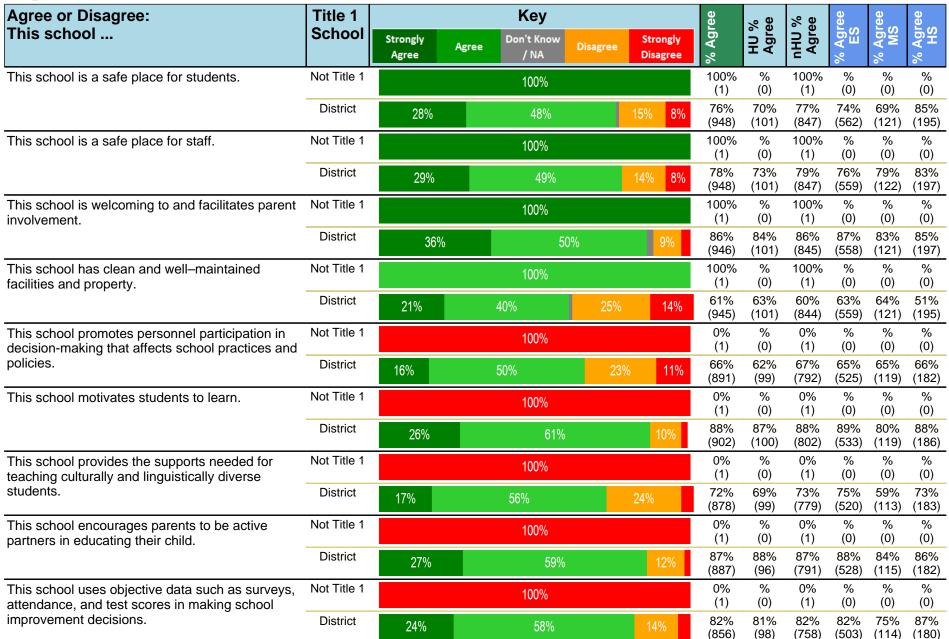
Please indicate how much you agree	Title 1			Key			မ	- 0	% %	e e	e e	0
or disagree with the following statements about this school.	School	Strongly Agree	Agree	Don't Know / NA	Disagree	Strongly Disagree	% Agree	HU % Agree	nHU % Agree	% Agre ES	% Agre MS	% Agre HS
The school staff and administration have a shared vision.	Not Title 1			100%			100% (1)	% (0)	100% (1)	% (0)	% (0)	% (0)
	District	17%		48%	25%	% 10%	65% (831)	71% (98)	64% (733)	66% (494)	60% (106)	60% (169)
Policies and procedures about student conduct are clearly understood by the school staff.	Not Title 1			100%			100% (1)	% (0)	100% (1)	% (0)	% (0)	% (0)
	District	14%	46	%	28%	12%	60% (841)	61% (98)	60% (743)	64% (504)	54% (108)	48% (171)
School administrators consistently enforce rules for student conduct.	Not Title 1			100%			100% (1)	% (0)	100% (1)	% (0)	% (0)	% (0)
	District	13%	39%		26%	22%	52% (831)	55% (96)	51% (735)	55% (500)	45% (106)	40% (169)

Agree or Disagree:	Title 1			Key			ree	%e	% %	ee	ree	ree
This school	School	Strongly Agree	Agree	Don't Know / NA	Disagree	Strongly Disagree	% Agı	HU % Agree	nHU % Agree	% Agr ES	% Agr MS	% Agr HS
This school provides the materials, resources, and training (professional development) needed	Not Title 1			100%			100% (1)	% (0)	100% (1)	% (0)	% (0)	% (0)
to work with special education (IEP) students.	District	12%	41%		36%	10%	53% (911)	56% (93)	53% (818)	51% (541)	47% (118)	58% (183)
This school encourages opportunities for students to decide things like class activities or rules.	Not Title 1			100%			100% (1)	% (0)	100% (1)	% (0)	% (0)	% (0)
	District	23%		56%		18%	79% (907)	86% (91)	78% (816)	82% (542)	73% (119)	77% (185)
This school gives all students equal opportunity to participate in classroom discussions or activities.	Not Title 1			100%			100% (1)	% (0)	100% (1)	% (0)	% (0)	% (0)
	District	36%			56%		92% (926)	90% (98)	92% (828)	92% (557)	88% (118)	91% (186)
This school gives all students equal opportunity to participate in numerous extracurricular and	Not Title 1			100%			100% (1)	% (0)	100% (1)	% (0)	% (0)	% (0)
enrichment activities.	District	33%		48%	6	13%	82% (927)	81% (95)	82% (832)	80% (554)	79% (121)	92% (192)
This school gives students opportunities to "make a difference" by helping other people, the school,	Not Title 1			100%			100% (1)	% (0)	100% (1)	% (0)	% (0)	% (0)
or the community (e.g., service learning).	District	26%		46%		25%	71% (908)	69% (93)	72% (815)	66% (538)	59% (118)	91% (191)

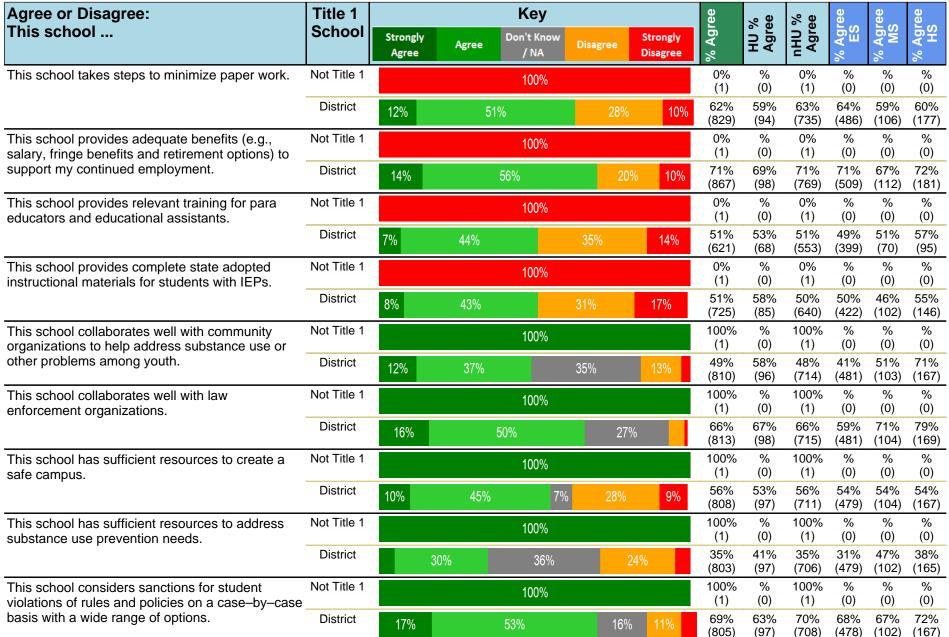


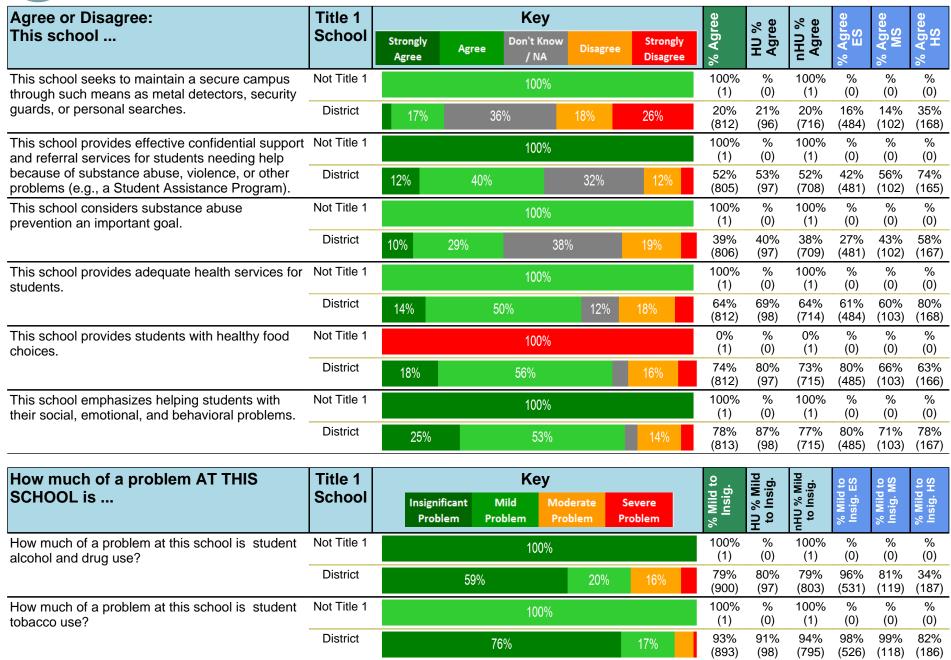


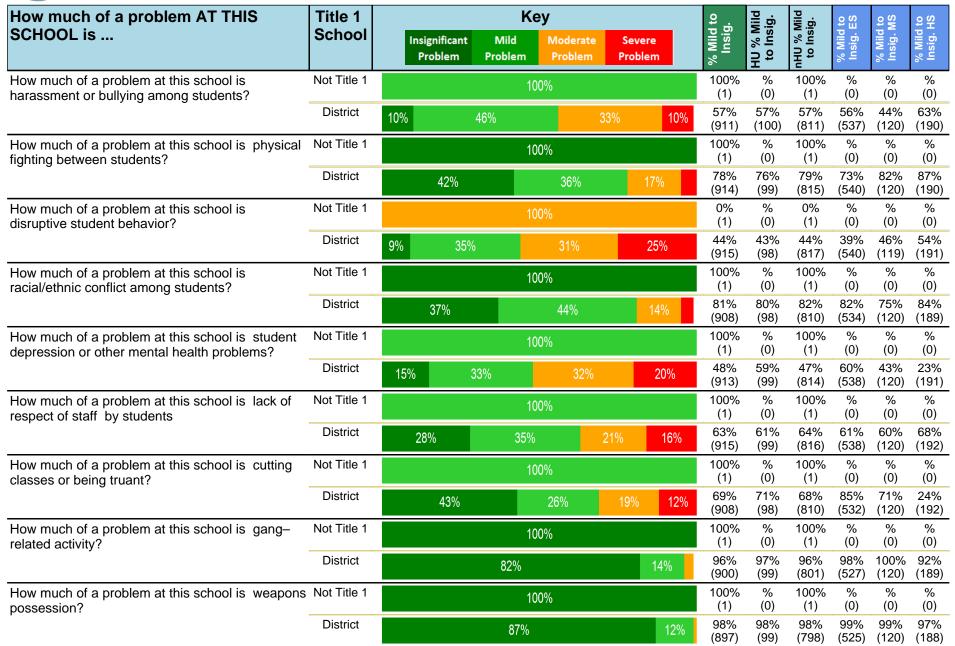




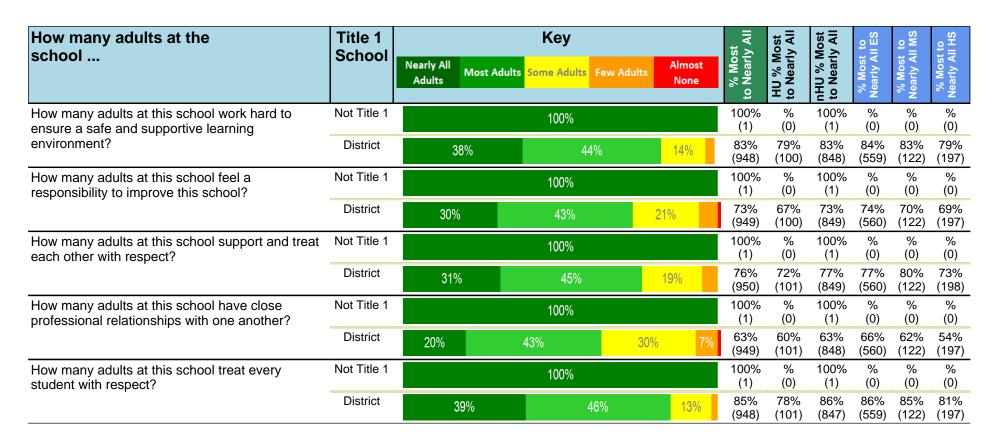


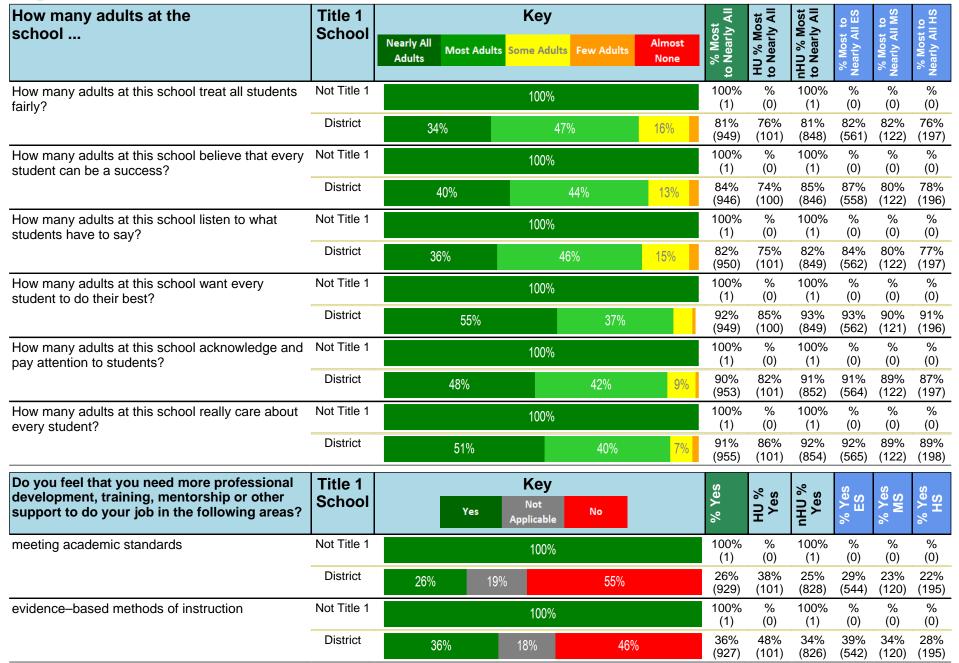






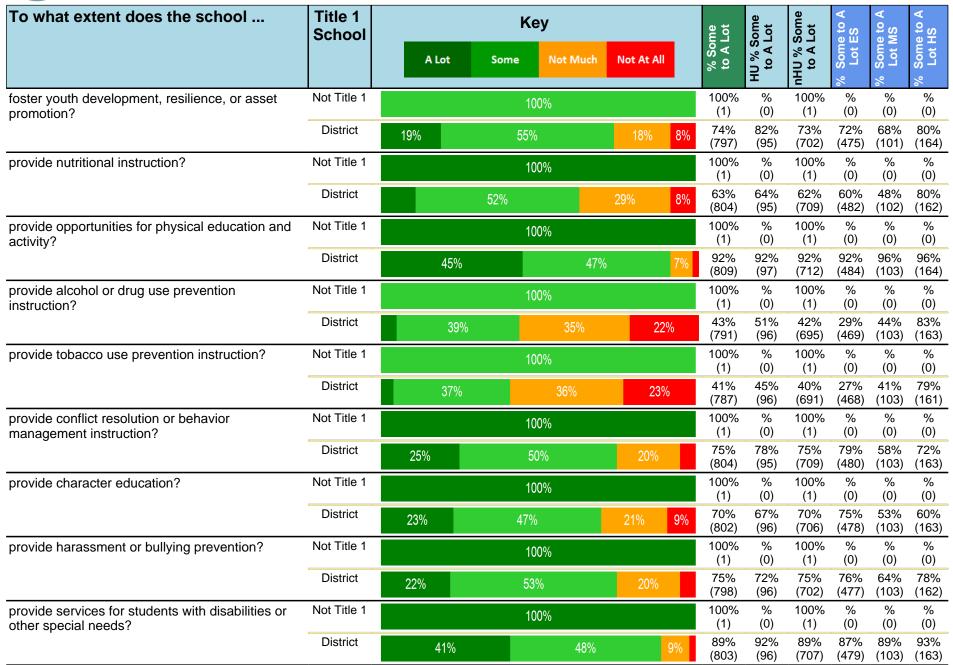
How much of a problem AT THIS	Title 1		Ke	y		to	Aild ig.	Mild sig.	to ES	to MS	to HS
SCHOOL is	School	Insignificant Problem	Mild Problem	Moderate Problem	Severe Problem	% Mild t Insig.	HU % N to Ins	nHU %   to Ins	% Mild Insig.	% Mild Insig.	% Mild Insig. I
How much of a problem at this school is vandalism (including graffiti)?	Not Title 1		10	0%		100% (1)	% (0)	100% (1)	% (0)	% (0)	% (0)
	District	49%		33%	13%	82% (907)	80% (99)	82% (808)	87% (535)	72% (120)	68% (189)
How much of a problem at this school is theft?	Not Title 1		10	0%		100% (1)	% (0)	100% (1)	% (0)	% (0)	% (0)
	District	52%		34%	10%	86% (906)	84% (99)	87% (807)	89% (533)	89% (120)	74% (189)

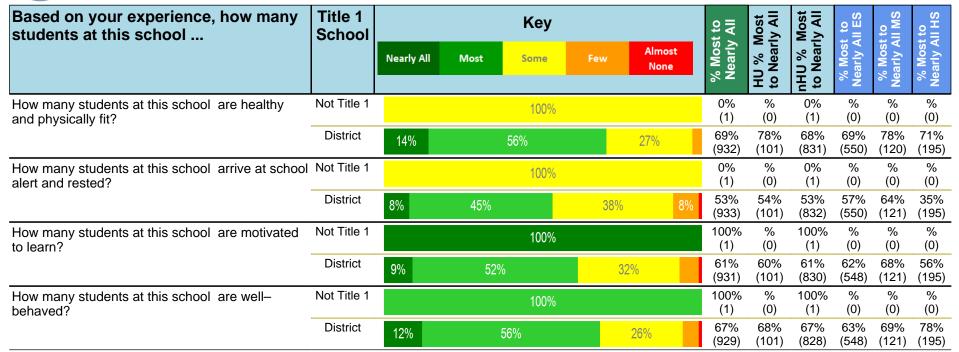






Do you feel that you need more professional development, training, mentorship or other support to do your job in the following areas?	Title 1 School	Yes	Key Not Applicable	No		% Yes	HU %	nHU %	% Yes ES	% Yes MS	% Yes HS
positive behavioral support and classroom management	Not Title 1		100%			100% (1)	% (0)	100% (1)	% (0)	% (0)	% (0)
	District	41%	11%		47%	41% (927)	43% (100)	41% (827)	44% (545)	39% (119)	39% (193)
working with diverse racial, ethnic, or cultural groups	Not Title 1		100%			100% (1)	% (0)	100% (1)	% (0)	% (0)	% (0)
	District	43%	7%		49%	43% (929)	46% (100)	43% (829)	43% (545)	43% (119)	45% (195)
culturally relevant pedagogy for the school's student population	Not Title 1		100%			100% (1)	% (0)	100% (1)	% (0)	% (0)	% (0)
	District	46%	11%		43%	46% (927)	56% (100)	44% (827)	46% (543)	48% (120)	45% (195)
serving English language learners (ESL)	Not Title 1		100%			100% (1)	% (0)	100% (1)	% (0)	% (0)	% (0)
	District	47%	13%		40%	47% (925)	56% (99)	46% (826)	46% (541)	44% (119)	53% (195)
closing the achievement gap	Not Title 1		100%			100% (1)	% (0)	100% (1)	% (0)	% (0)	% (0)
	District	45%	13%		42%	45% (926)	56% (101)	43% (825)	46% (543)	44% (118)	43% (195)
serving special education (IEP) students	Not Title 1		100%			100% (1)	% (0)	100% (1)	% (0)	% (0)	% (0)
	District	59%		11%	30%	59% (924)	71% (97)	58% (827)	62% (542)	54% (118)	57% (194)
meeting the social, emotional, and developmental needs of youth (e.g., growth mindset)	Not Title 1		100%			100% (1)	% (0)	100% (1)	% (0)	% (0)	% (0)
, (3,0	District	60%		8%	31%	60% (923)	68% (100)	60% (823)	62% (540)	57% (120)	60% (193)
creating a positive school climate	Not Title 1		100%			100% (1)	% (0)	100% (1)	% (0)	% (0)	% (0)
	District	50%			44%	50% (923)	63% (98)	49% (825)	50% (540)	51% (119)	55% (195)





#### Staff Demographics \*Group totals may be less or more than survey total as staff can select multiple answers or choose to not answer

			Race / Ethnicity*							s in Sc	hool			Years	s in Pos	ition	
Total Surveys	School Type	Asian	Black	Latino	Native American	Pacific Islander	White	<1	1-2	3 - 5	6 - 10	> 10	Yrs <1	Yrs 1-2	Yrs 3-5	Yrs 6-10	Yrs >10
1	Not Title 1	0	0	0	0	0	1	0	1	0	0	0	0	0	0	0	1
1176	District	24	32	60	20	5	635	163	219	278	185	253	63	129	196	213	493

			Sex	cuality /	Sexual (	Orientati	on*				Gender	*	
School Type	Hetero	Gay	Lesbian	Queer	Bi/Pan	Other	Questioning	Declined	Female	Male	Transgender	Fluid/Non-binary	Other
Not Title 1	1	0	0	0	0	0	0	0	1	0	0	0	0
District	569	20	27	19	32	3	2	92	553	182	4	9	7

Staff Survey CTC Northeast

		Staff Position													
School Type	Teacher <gr 5<="" th=""><th></th><th></th><th>Admin</th><th>Nurse/ Health Aide</th><th>Couselor / Psychologist</th><th></th><th>Paraprof/ Assistant/ Aide</th><th>Other Certified</th><th>Other Classified</th><th>Other Service</th><th>Other Role</th></gr>			Admin	Nurse/ Health Aide	Couselor / Psychologist		Paraprof/ Assistant/ Aide	Other Certified	Other Classified	Other Service	Other Role			
Not Title 1	0	0	0	0	0	0	0	1	0	0	0	0			
District	257	363	80	48	0	59	2	82	76	138	6	56			

	Pro	vides se	rvices to	student	s in the	se prograr	ns*		Works	in an Imn	nersion Pı	rogram	
School Type	Migrant	Indian Ed	Sp Ed	ELL	TAG	None of these	Other	Chinese	Japanese	Russian	Spanish	Vietnamese	Other
Not Title 1	0	0	1	0	0	0	0						
District	117	212	758	624	624	193	55	27	9	13	67	5	6

#### Notes:

This report has five question types with "Agree or Disagree" questions broken out into two separate tables. In the first and second tables, the "% Agree" columns combine "Strongly Agree" and "Agree" responses. In the third table, the "% Mild to Insignificant" column combines "Mild Problem" and "Insignificant Problem" responses. In the fourth table, the "% Most to Nearly All" column combines "Most Adults" and "Nearly All Adults". In the fifth table, the "% Yes" column shows the percentage of respondents that responded "Yes". And, in the sixth table, the "% Some to a Lot" column combines "A Lot" and "Some".

Historically underserved (HU) includes staff who select any of the following races/ethnicities/ancestry: Black, Latino/Hispanic, Native American, or Pacific Islander. Not HU (nHU) includes staff who select any other race/ethnicities/ancestry.

Percentages are found by dividing the number of respondents who answered a particular way by the total number of respondents. Number of respondents can be found within parentheses.